

The analysis of alder pollen season in selected cities of Poland in 2021

Anna Rapiejko¹, Małgorzata Malkiewicz², Tomasz Wolski³, Agata Konarska⁴, Monika Ziemianin⁵,
Kazimiera Chłopek⁶, Grzegorz Siergiejko⁷, Kornel Szczygieski⁸, Przemysław Bant⁹, Agnieszka Lipiec¹⁰

¹ Allergen Research Center, Warsaw, Poland

² Laboratory of Paleobotany, Department of Stratigraphical Geology, Institute of Geological Sciences,
University of Wrocław, Poland

³ Institute of Marine & Environmental Sciences, University of Szczecin, Poland

⁴ Department of Botany and Plant Physiology, University of Life Sciences in Lublin, Poland

⁵ Department of Clinical and Environmental Allergology, Medical College, Jagiellonian University, Cracow, Poland

⁶ Faculty of Natural Sciences, Institute of Earth Sciences, University of Silesia in Katowice, Poland

⁷ Pediatrics, Gastroenterology and Allergology Department, University Children Hospital,
Medical University of Białystok, Poland

⁸ Department of Otolaryngology with Division of Cranio-Maxillo-Facial Surgery, Military Institute of Medicine,
Warsaw, Poland

⁹ Department of Otolaryngology with Division of Cranio-Maxillo-Facial Surgery, Military Institute of Medicine,
Warsaw, Poland

¹⁰ Department of Prevention of Environmental Hazards, Allergology and Immunology,
Medical University of Warsaw, Poland

Abstract:

The study aims to monitor the alder pollen season in selected Polish cities: Białystok, Cracow, Lublin, Olsztyn, Opole, Piotrków Trybunalski, Sosnowiec, Szczecin, Warsaw, Wrocław and Zielona Góra in 2021. Pollen concentrations were recorded by volumetric method using a Burkard-type sampler operating in a continuous volumetric mode. Alder pollen season, defined as the period with 98% of the annual total catch, started in 3rd decade of February in all monitoring sites. There was a marked variation in duration of the season between the sites. It lasted from 31 in Cracow to 54 days in Białystok (38 days on average). The highest peak daily alder pollen concentrations were observed in Wrocław (1879 grains/m³) on February 26th). The longest exposure to high concentrations of alder pollen, lasting 22–24 days, was detected in Zielona Góra, Piotrków Trybunalski and Olsztyn. The alder pollen season in 2021, compared to the previous year, was longer, with higher average sum of daily concentrations over the season, higher maximum daily concentrations and longer exposure to high pollen concentrations at most monitoring sites.

Key words: alder (*Alnus*), pollen concentration, allergens

Introduction

The genus Alder (*Alnus* Mill.) belongs to the order *Fagales* Engl. and family *Betulaceae* Gray [1]. Black alder *A. glutinosa* is common throughout Poland, except in areas at higher elevations. Gray alder *A. incana* is not as common, occurring mainly in the

mountains and along the Vistula River and from Suwalskie Lakeland to Tuchola Forests [2].

It is an early flowering tree. The occurrence of alder pollen in the air is significantly influenced by meteorological factors [3]. Together with birch and hazel pollen, it is an important source of tree pollen allergens

in the temperate climate zone of the Northern Hemisphere. In a European GA2LEN study, conducted in 14 European countries, the percentage of patients sensitized to alder (with positive skin prick test) ranged from 3.1% to 47.0% and the percentage with clinically relevant symptoms ranged from 2.3% to 36.2% [4].

The marker of sensitization to alder, its main allergen, is the *Aln g 1* molecule, belonging to the PR-10 family of proteins (*Bet v 1* homologues), to which 100% of alder sensitized patients react [5]. The *Aln g 2* molecule, another alder allergen, belongs to the profilin family, proteins that are panallergens in the plant kingdom. The high degree of structural similarity within the above families of proteins lies at the basis of cross-reactivity, whereby a person allergic to alder pollen may also react to pollen of other members of the *Fagales* as well as to some fruits, vegetables and nuts (pollen-related food allergy/oral allergy syndrome) [6]. The *Aln g 4* molecule, which belongs to the family of polkalcins, is recognized by the antibodies of 18% of alder allergy sufferers [5].

Aim

The study aims to compare the alder pollen season in selected Polish cities: Białystok, Cracow, Lublin, Olsztyn, Opole, Piotrków Trybunalski, Sosnowiec, Szczecin, Warsaw, Wrocław and Zielona Góra in 2021.

Material and method

The pollen count measurements were conducted during the 2021 pollen season. Pollen concentrations were recorded, in line with international standards, by volumetric method using a Burkard-type sampler operating in a continuous volumetric mode [7]. Counts

were recorded over 7-day cycles and microscopic analysis was performed for each 24-hour period.

The following variables were taken into consideration:

- length of the alder pollen season, determined by the 98% method, calculated based on the beginning and end of the season defined by 1% and 99% of the annual total pollen catch, respectively [8]
- sum of the daily average pollen concentrations over the season expressed by the seasonal pollen integral (SPI) [9]
- maximum daily pollen concentration for the season and date of the highest
- the number of days with above-threshold pollen level, adopted according to the available literature.

Alder pollen concentrations were expressed as the number of pollen grains in 1 m³ of air per day (grains/m³). On the basis of the literature, the number of days when the concentrations of *Alnus* pollen exceeded the threshold values for the development of allergy symptoms were determined [10] (tab. 1).

Results and discussion

In 2021, the alder pollen season began between February 21st in Zielona Góra and 27th in Olsztyn and lasted until even the 3rd decade of April (in Białystok) (tab. 1, fig. 1, 2). In 2021 the onset of the season occurred almost a month later than in the previous year and at a similar time as in years 2019 and 2017 [11–14]. As the beginning of alder pollen season depends on weather conditions, mainly the accumulated air temperature, the length of the season may vary in individual years by 30 up to 50 days. The average length of the alder pollen season in 2021 was 38 days. It falls between the length of the season in 2019 (22 days)

Table 1. Characteristics of *Alnus* pollen season in 2021.

Feature of pollen season	Olsztyn	Opole	Piotrków Trybunalski	Szczecin	Sosnowiec	Lublin	Warsaw	Białystok	Wrocław	Cracow	Zielona Góra
Duration of pollen season (number of days)	27.02–6.04 (39)	23.02–28.03 (34)	24.02–29.03 (34)	22.02–27.03 (34)	24.02–9.04 (45)	25.02–8.04 (43)	24.02–29.03 (34)	25.02–19.04 (54)	23.02–29.03 (35)	25.02–27.03 (31)	21.02–26.03 (34)
Seasonal pollen integral (SPI)	10 978	9818	9773	8047	3014	6631	9170	3205	7913	2185	11 402
Peak value and peak date	1786 (17.03)	1709 (26.02)	1564 (26.02)	1784 (3.03)	451 (27.02)	951 (16.03)	1346 (26.02)	618 (26.03)	1879 (26.02)	407 (27.02)	1638 (4.03)
Days ≥ 45 pollen/m ³ [10]	32	24	28	23	16	25	27	14	17	17	24
Days ≥ 85 pollen/m ³ [10]	24	18	23	19	11	18	21	10	14	7	22

and in 2016 (50 days). The shortest season was recorded in Cracow (31 days), while the longest in Bialystok (54 days) (tab. 1, fig. 3, 4) [12, 15].

The highest daily alder pollen concentration was detected in Wrocław (1879 grains/m³ on February 26th), followed by records in Olsztyn (1786 grains/m³ on March 17th) and Szczecin (1784 grains/m³ on March 3rd) (tab. 1, fig. 1, 3, 5). The maximum daily concentrations in 2021 were much higher in comparison to those detected in 2020 (tab. 1) [11]. The lowest peak daily alder pollen concentrations were recorded in Cracow (407 grains/m³ on February 27th) and in Sosnowiec (451 grains/m³ on February 27th) (tab. 1, fig. 3, 6).

The highest annual sum of alder pollen grains (SPI) in 2021 was recorded in Zielona Góra (11,402 grains), while the lowest in Cracow (2185 grains)

(tab. 1). The average SPI for alder pollen season in 2021 was 7467. It was three times higher than in 2020 (2,447) but two times lower than in 2019 (12,485) [11, 12].

The highest risk of pollen allergy expressed in days with pollen levels exceeding the threshold value at which first symptoms of allergy occur (45 grains/m³) was recorded in Olsztyn (32 days) and in Warsaw as well as in Zielona Góra (27–28 days respectively). For other monitoring sites the number of days with alder pollen concentrations exceeding the threshold of first allergy symptoms was between 14 and 25 days (tab. 1) [10].

The longest exposure to high concentrations of alder pollen (85 grains/m³ and above) causing severe clinical symptoms, lasting 22–24 days, was recorded

Figure 1. Alder pollen concentration in Olsztyn and Opole in 2021.

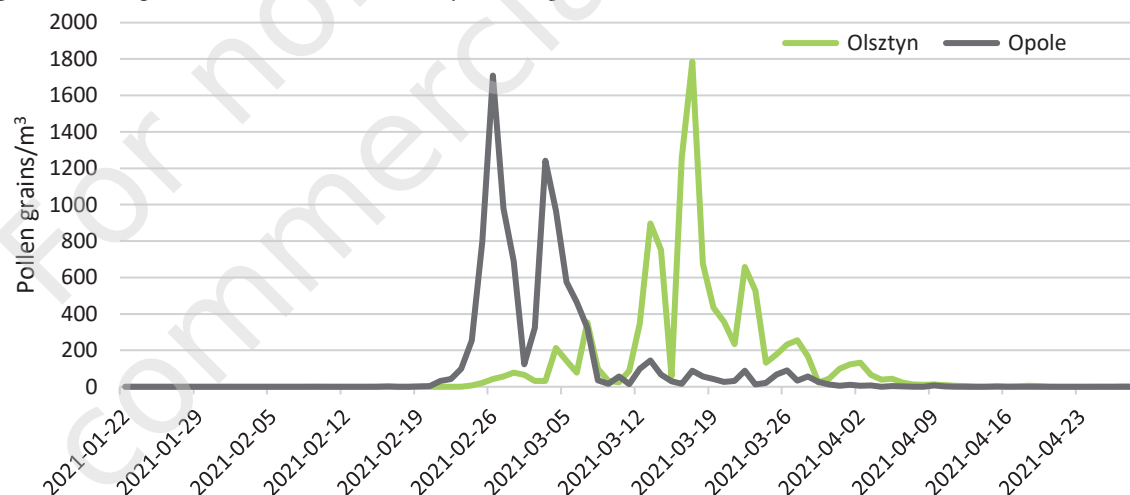


Figure 2. Alder pollen concentration in Zielona Góra in 2021.

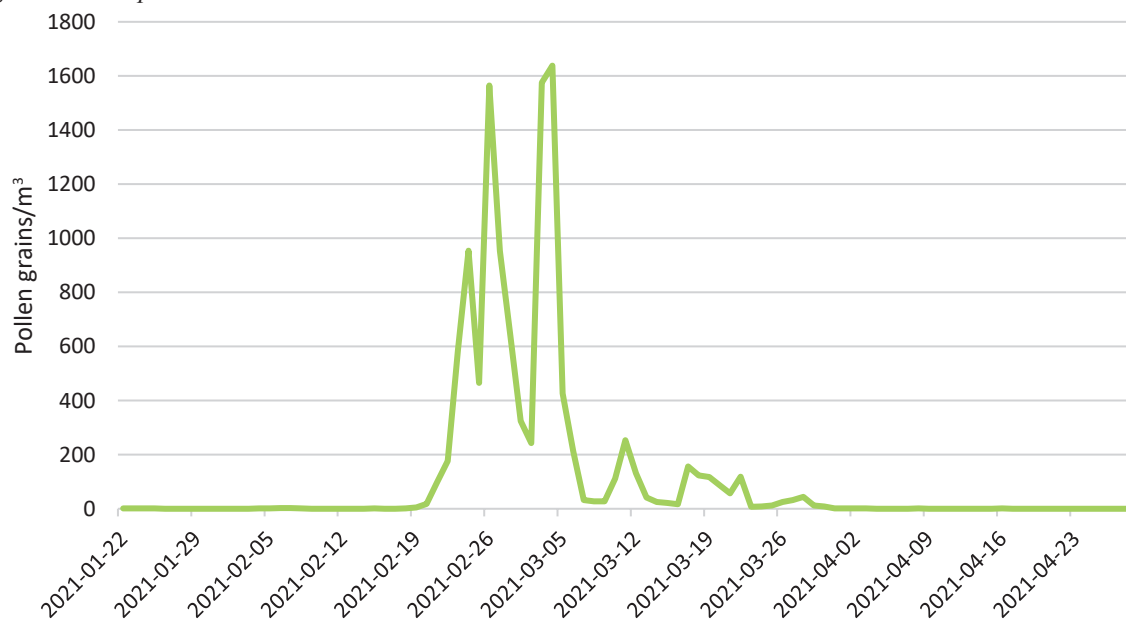
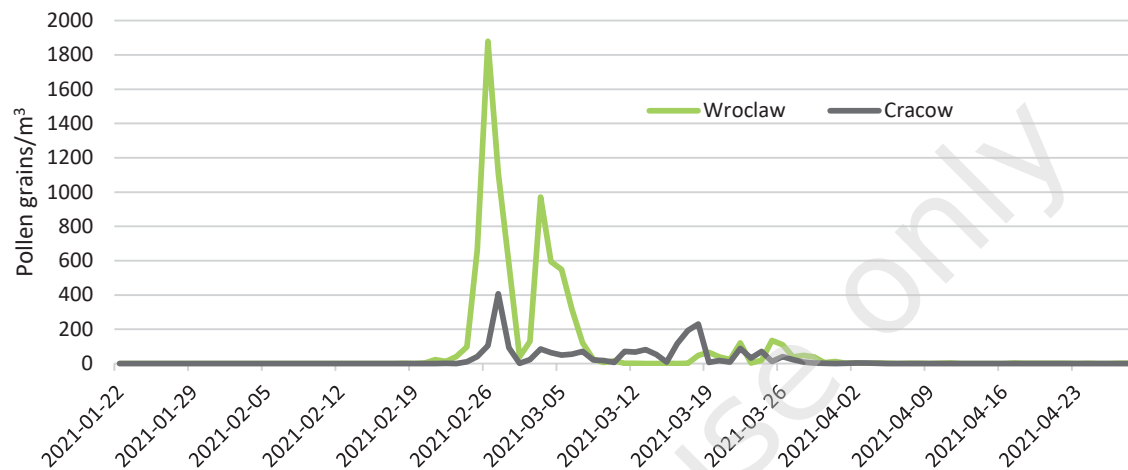
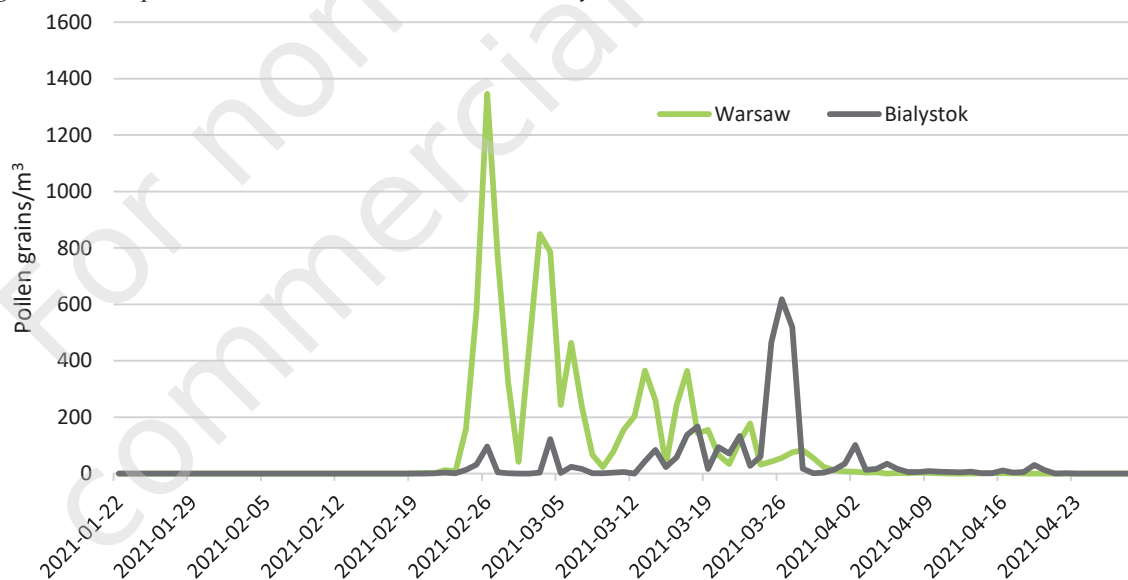
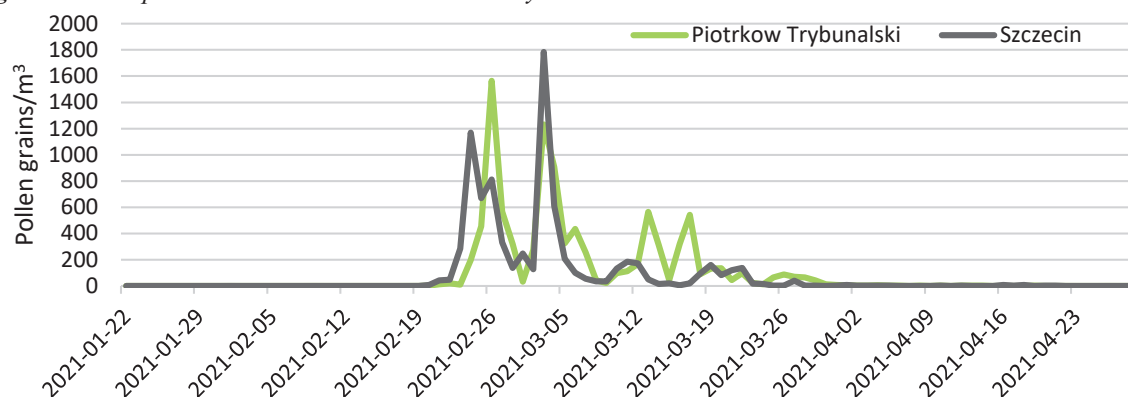
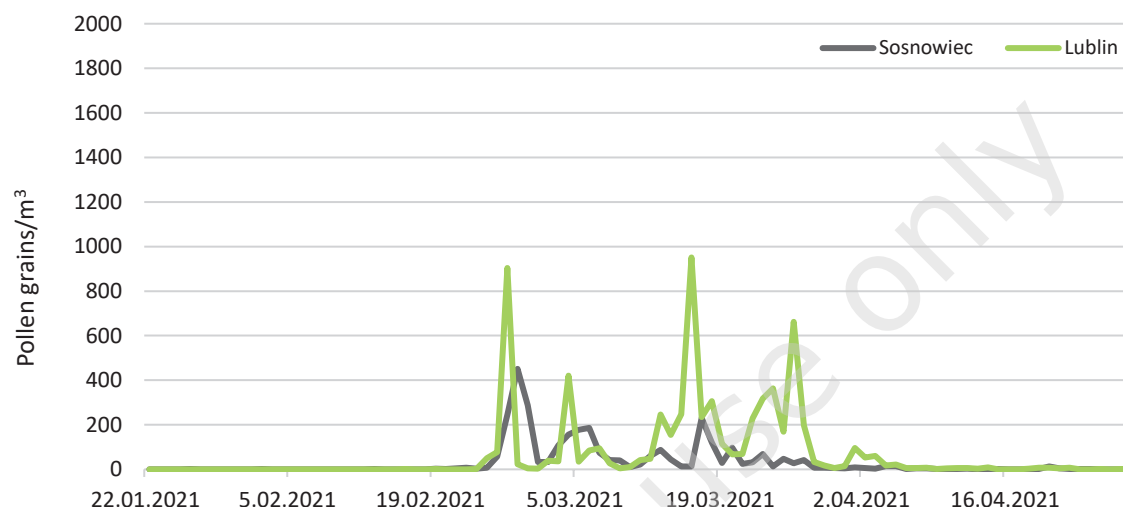


Figure 3. Alder pollen concentration in Wroclaw and Cracow in 2021.**Figure 4.** Alder pollen concentration in Warsaw and Bialystok in 2021.**Figure 5.** Alder pollen concentration in Piotrkow Trybunalski and Szczecin in 2021.

in Zielona Gora, Piotrkow Trybunalski and Olsztyn (tab. 1). Those records were higher than in the previous year, when number of days with concentrations of alder

pollen equal or above the threshold (85 grains/m³) did not exceed 16 [11].

Figure 6. Alder pollen concentration in Sosnowiec and Lublin in 2021.



Conclusions

The alder pollen season in 2021 began in 3rd decade of February. There was a marked variation in duration of the season between monitoring sites. It lasted from 31 days in Cracow to 54 days in Bialystok (38 days on average).

The highest peak concentrations of alder pollen were detected in Wrocław, Opole, Szczecin and Olsztyn, whereas the lowest in Cracow, Sosnowiec and Bialystok. The longest exposure to high concentrations of alder pollen, lasting 22–24 days, was detected in Zielona Góra, Piotrków Trybunalski and Olsztyn.

The alder pollen season in 2021, compared to the season in 2020, was characterized by longer average pollen season, higher average sum of daily concentrations over the season (SPI), higher maximum daily concentrations and longer exposure to high concentrations of alder pollen in the majority of monitoring sites.

References

- Bremer B, Bremer K, Chase M. An update of the Angiosperm Phylogeny Group classification for the orders and families of flowering plants: APG III. *Bot J Linean Soc.* 2009; 161(2): 105-21.
- Zajac A, Zajac M (ed). *Distribution Atlas of Vascular Plant of Poland*. Pracownia Chorologii Komputerowej, Instytut Botaniki UJ, Cracow 2001.
- Puc M, Kasprzyk I. The patterns of *Corylus* and *Alnus* pollen seasons and pollination periods in two Polish cities located in different climatic regions. *Aerobiologia*. 2013; 29: 495-511.
- Burbach GJ, Heinzerling LM, Edenharter G et al. GA(2)LEN skin test study II: clinical relevance of inhalant allergen sensitizations in Europe. *Allergy*. 2009; 64: 1507-15.
- Matricardi PM, Kleine-Tebbe J, Hoffmann HJ et al. *EAACI Molecular Allergology. User's Guide*. *Pediatr Allergy Immunol.* 2016; 27(suppl 23): 1-250.
- Werfel T, Asero R, Ballmer-Weber BK et al. Position paper of the EAACI: food allergy due to immunological cross-reactions with common inhalant allergens. *Allergy*. 2015; 70: 1079-90.
- Mandrioli P, Comtois P, Dominguez Vilches E et al. *Sampling: Principles and Techniques*. In: Mandrioli P, Comtois P, Levizzani V (ed). *Methods in Aerobiology*. Pitagora Editrice, Bologna 1998: 47-112.
- Emberlin J, Savage M, Jones S. Annual variations in grass pollen seasons in London 1961-1990: trends and forecast models. *Clin Exp Allergy*. 1993; 23(11): 911-8.
- Galan C, Artaitti A, Bonnini M et al. Recommended terminology for aerobiological studies. *Aerobiologia*. 2017; 33: 293-5.
- Rapiejko P, Stankiewicz W, Szczygielski K et al. Threshold pollen count necessary to evoke allergic symptoms. *Otolaryngol Pol.* 2007; 61(4): 591-4.
- Malkiewicz M, Piotrowska-Weryszko K, Puc M et al. Alder pollen season in selected cities of Poland in 2020. *Alergoprofil.* 2020; 16(2): 25-30.
- Malkiewicz M, Puc M, Stacewicz A et al. Alder pollen season in selected cities of Poland in 2019. *Alergoprofil.* 2019; 15(1): 22-6.
- Puc M, Lipiec A, Kotrych D et al. Alder pollen season in northern Poland in 2017. *Alergoprofil.* 2017; 13(2): 77-80.
- Piotrowska-Weryszko K, Rapiejko P, Weryszko-Chmielewska E et al. *Alnus* pollen season in selected cities of Poland in 2017. *Alergoprofil.* 2017; 13(2): 81-4.
- Puc M, Rapiejko P, Lipiec A et al. The analysis of alder pollen season in northern Poland in 2016. *Alergoprofil.* 2016; 12(2): 92-6.

Author's contributions:

A. Rapiejko: 50%; A. Lipiec: 10%; other authors: 5% each.

Conflict of interests:

Financial support:

Ethics: The contents presented in this paper are compatible with the rules the Declaration of Helsinki, EU directives and standardized requirements for medical journals.

Copyright: © Medical Education sp. z o.o. This is an Open Access article distributed under the terms of the Attribution-NonCommercial 4.0 International (CC BY-NC 4.0). License (<https://creativecommons.org/licenses/by-nc/4.0/>), allowing third parties to copy and redistribute the material in any medium or format and to remix, transform, and build upon the material, provided the original work is properly cited and states its license.

ORCID

A. Rapiejko – ID – <http://orcid.org/0000-0002-8906-2405>

M. Malkiewicz – ID – <http://orcid.org/0000-0001-6768-7968>

T. Wolski – ID – <http://orcid.org/0000-0002-1368-6107>

A. Konarska – ID – <http://orcid.org/0000-0003-2174-7608>

M. Ziemianin – ID – <http://orcid.org/0000-0003-4568-8710>

G. Siergiejko – ID – <http://orcid.org/0000-0003-4084-8332>

K. Szczygielski – ID – <http://orcid.org/0000-0002-3717-5424>

P. Bant – ID – <http://orcid.org/0000-0002-1697-3152>

A. Lipiec – ID – <http://orcid.org/0000-0003-3037-2326>

Correspondence:

Agnieszka Lipiec, MD, PhD, D.H.Sc.

Department of Prevention of Environmental Hazards,
Allergology and Immunology,

Medical University of Warsaw

02-091 Warszawa, ul. Banacha 1A

e-mail: alipiec@wum.edu.pl